




	Profilement in sector of and it has not been been been been been been been bee		1 8	1	
			·		
	Repairs property in such	Annia	- 0+ 0	7	
	Plants or an application of supplications of the second se	0.44	0 * 0		
		e. **		1	
	Figure 5.5 HVAC System for Hotit - 25 Liv is restricted from tim - 15 aulies perforgian 102 - 475 Liv is interacted from 5- - 2850 Lin execution from 5- - 2850 Lin execution from 5- - 5 berly usating PTHP taggles heighting 100 Lin of colum from an committing - I however, the tipical duly or any on a time	ch sulle 5 Los extracted from each 6cors with surface 6 30 Los wher it is operat to air A total of 550 Los is opche of a PTHP is appro-	ing One additional P1 supplied per floor after imakely 20%, i.e. 60%	n all the PTHP's no il of the unds are off al	
	When 3 sums PTHP's and the LA is entracted pay floor, a contarted.				




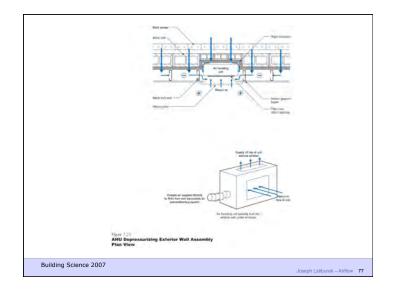


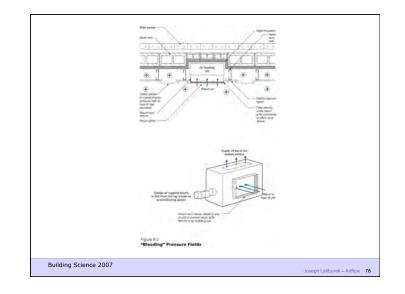





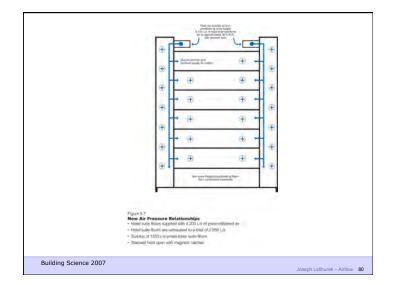


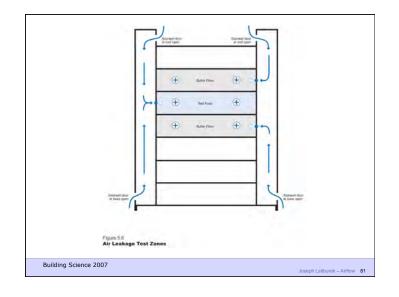








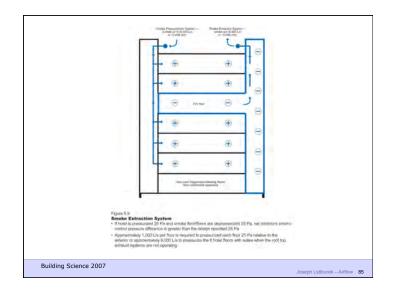








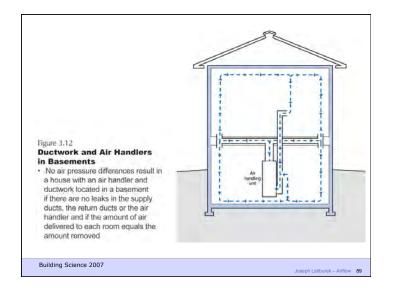


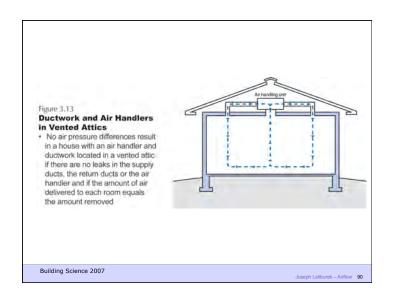


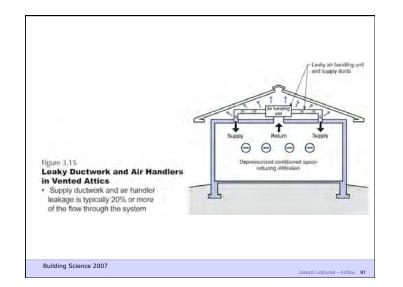

















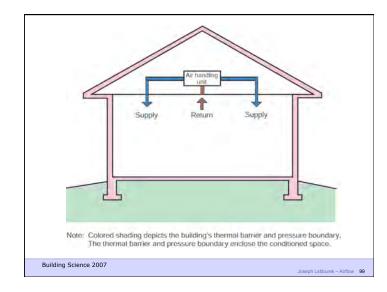




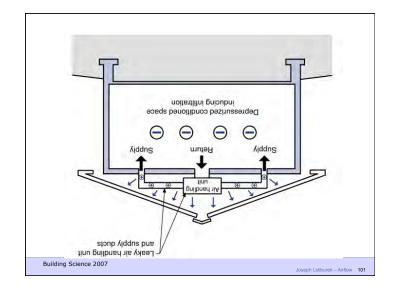


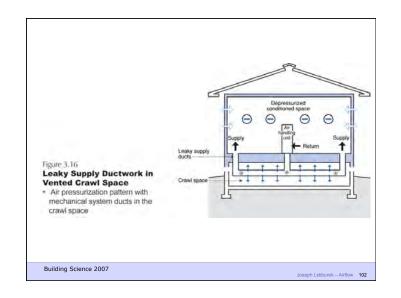
















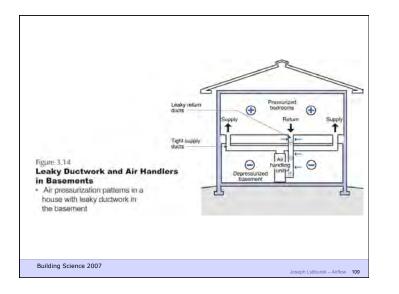













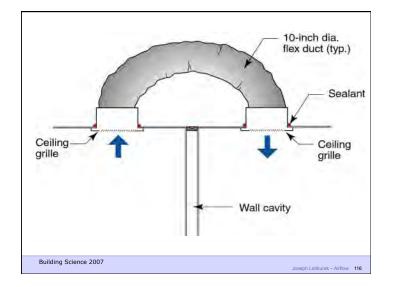











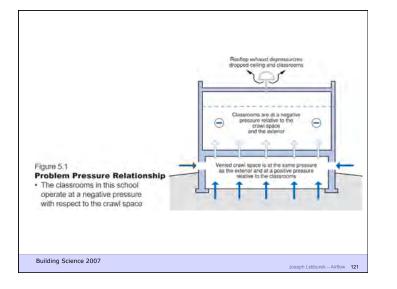


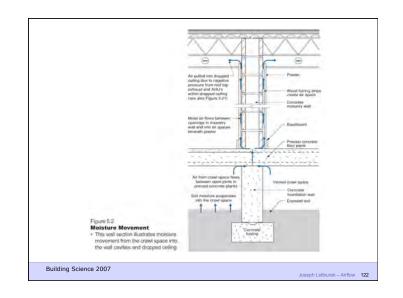


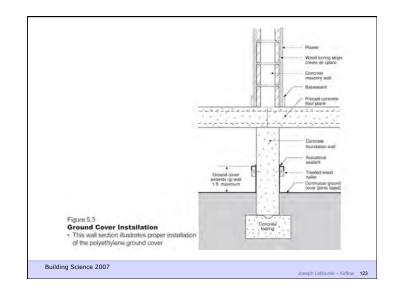






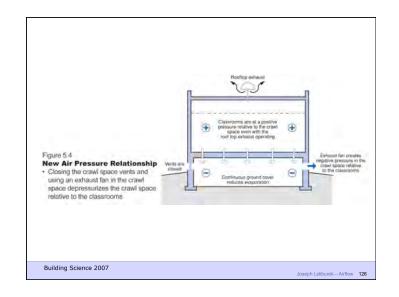














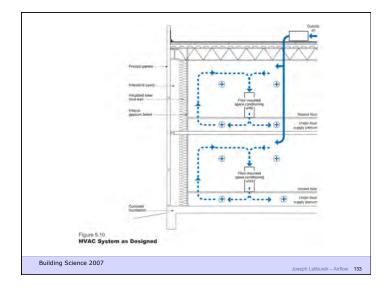


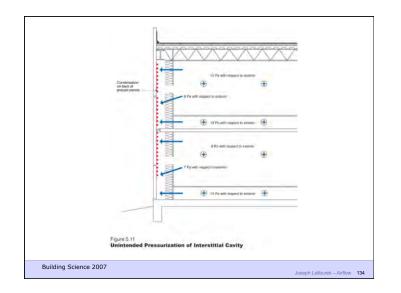


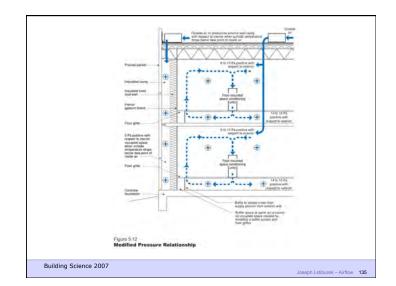




























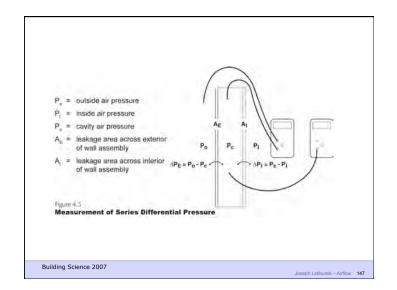












$$Q = C_E A_E \Delta P_E^n = C_I A_I \Delta P_I^n$$
$$\frac{C_E A_E}{C_I A_I} = \frac{\Delta P_I^n}{\Delta P_E^n}$$
$$= \frac{A_E}{A_I} = \left(\frac{\Delta P_I}{\Delta P_E}\right)^n$$
$$= \left(\frac{A_E}{A_I}\right)^{\frac{1}{n}} = \frac{\Delta P_I}{\Delta P_E}$$
Iform Hutcheon & Handegord, 1983









