


Case Study Greenbrier Prototype Oakdale, Connecticut



#### **OVERVIEW**

This is a first foray into Building America-level performance for the builder, Jim Pepitone and his company, Ark Ventures, LLC. Building Science Corporation (BSC) supported Ark Ventures on the design and construction of the Greenbrier prototype, the model home for a 14 unit subdivision in which the builder intends to demonstrate his concept of "attainable sustainable."

With the model home, the builder set out to push the envelope of what he could accomplish within a budget that the expected sale price would support. To extend this budget, the builder leveraged donated product and media exposure extensively. The home has a high performance thermal enclosure with thick exterior insulation on both the roof and the walls. The heating system is a dual fuel, heat-pump-plus-furnace system. Whole house ventilation is provided by a central fanintegrated supply (CFIS) system. Water heating is provided by a high efficiency on-demand water heater COLD & VERY COLD CLIMATES





installed in a closet of the main floor bathroom. The home is equipped with ENERGY STAR lighting and appliances.

Installation of thick exterior sheathing proved very challenging for the builder's subcontractors. A critical seal approach as well as attention to detail during the framing stage resulted in very good air tightness.



Building Science Corporation 30 Forest Street Somerville, MA 02143

www.buildingscience.com

**Project Team:** Ark Ventures, LLC, Building Science Corporation

Location: Oakdale, Connecticut

**Description:** 2,696 ft<sup>2</sup> 3 bedroom plus office,  $2^{1}/_{2}$  bath, four story single family home

Completion Date: October 2009

**Estimated Annual Energy Savings:** 57% energy use reduction as compared to the Building America benchmark; estimated \$3,550 per year savings

Project Website: www.thehomesatgreenbrier.com

#### **BUILDER PROFILE**



### ARK VENTURES

Ark Ventures is team of development professionals and ENERGY STAR<sup>™</sup> certified home building experts who are focused on creating conveniently located, energy efficient neighborhoods that celebrate our region's unique heritage. Ark Ventures is driven by a mission to make homes accessible for its client's unique budgets and lifestyles.

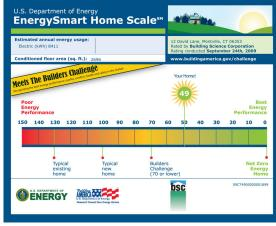
# **PARTICIPATING PROGRAMS** & CERTIFICATIONS

U.S. Department of AMERICA Energy Building America Program—Builders Challenge

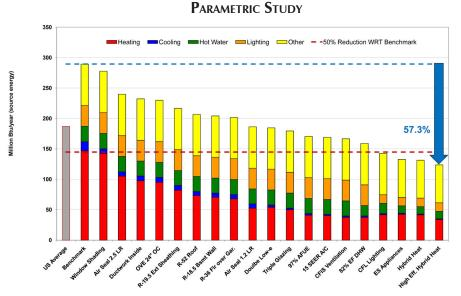


U.S. Environmental Protection Agency ENERGY STAR<sup>®</sup> Program—Level II and ENERGY STAR Homes





### DESIGN



builder intends the entire subdivision to demonstrate his concept of "attainable whole-house ventilation system. sustainable" whereby he can offer high performance homes at mid-market The builder positioned this home as prices.

The model home contains 2,700 ft<sup>2</sup> of finished space in a relatively compact footprint. The design achieves the generous floor area by fully occupying the space under 12:12 pitch roofs. An open staircase continues from this third floor space to the conditioned basement. The builder includes features in his homes that he believes will attract midmarket buyers. These features include an open ground floor plan, central AC, fiber cement siding, hardwood-laminate flooring, and a semi-finished basement and third floor ready to accommodate

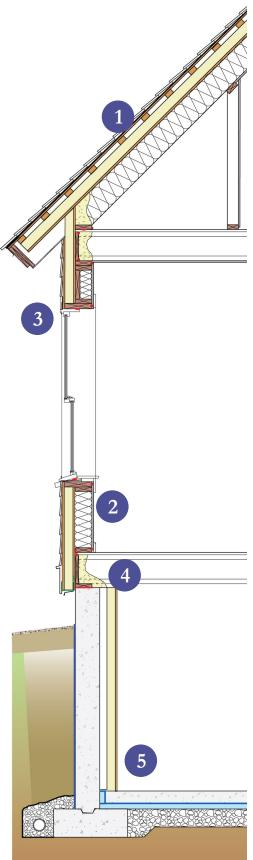
expansion.

BSC provided product specification anddetailstoguidetheimplementation new techniques, evaluated of products the builder proposed, and helped to communicate performance objectives to subcontractors. Among the products and techniques that the builder employed for the first time in this project are: 1) a Cool-Vent™ insulated roof panel with a vented nail base, 2) thick exterior insulation, 3) 24" o.c. framing, 4) triple glazed

This Building America prototype home windows, 5) a panelized basement is the model home for the Homes at insulation with OSB facer, 6) a hybrid Greenbrier in Oakdale, Connecticut. The air-source heat pump / furnace heating system, and 7) a central-fan-integrated

> a green building showcase entering it in the CT zero energy challenge 2009-2010 and pursuing NAHB National Green Building Program certification at the Emerald level. With the ambitious objectives, Ark Ventures was able to attract significant local media exposure. Ark Ventures was also able to secure product and service donations toward the project's performance goals: insulated panels for the roof, exterior wall insulation and basement walls were donated by Hunter Panels; Icynene™ and Anchor Insulation provided the cavity insulation; significant in-kind support was contributed by Kohler, the Granite Group, James Hardie Building Products, Harvey Industries, Osterman Propane, Rinnai Corporation, DuPont Building Products, United Builders Supply, Moisture Shield Decking, Home Designs by Bruno, and others.

> Waldo Renewable Electric, LLC designed a 10 kW PV system for the well situated South roof. Ark Ventures prepared the home for this system so that the home buyer can install the system at minimal cost and avail of tax credits and incentives available to homeowners.





# **ENCLOSURE DESIGN**

● Roof Assembly: Asphalt shingles and roofing felt over a Hunter Panels 5" Cool-Vent<sup>™</sup> vented nail base roof insulation panels (R-21.7). R-38 fiberglass batt insulation in rafter cavities below structural roof deck.

**Wall Assembly:** Fiber cement siding attached to 1x3 wood furring strips over 3" foil-faced polyisocyanurate insulating sheathing panels, ½" OSB sheathing and 2x6 wood framed at 24" o.c. with R-19 fiberglass batt insulation.

**Window Specifications:** Harvey Industries Tribute double hung, triple pane vinyl-framed windows with spectrally selective LoE and krypton gas fill.

Air Sealing: Continuous bead of adhesive sealant beneath each exterior wall bottom plate, spray foam insulation at rim/band joist areas and roof-wall transition, spray foam insulation in framing between house and garage, low expanding foam sealant around doors, windows and enclosure penetrations.

**S** Foundation Assembly: Hunter Panels 3.5 nail base panels (OSB facer laminated to polyisocyanurate – R-18.5) fastened to pressure treated furring strips nailed to cast concrete foundation walls.

5

## MECHANICAL DESIGN

Heating and Cooling: 97.5%
AFUE Furnace with variable
speed ECM blower installed in
conditioned space paired with 9.5
HSPF/ 17 SEER heat pump

**Ventilation:** Central Fan-Integrated Supply (CFIS) ventilation system using the central air handler fan and ductwork for distribution.

Space Conditioning Distribution: Insulated sheet metal trunks with insulated flex run-outs. Jump ducts for laundry and each bedroom. Entire distribution system within thermal enclosure.

**OHW:** 0.82 EF on-demand propane water heater with centrally located plumbing manifold

**SLighting:** 100% ENERGY STAR<sup>®</sup> CFL lighting

**6** Appliances: ENERGY STAR<sup>®</sup> dishwasher, refrigerator and clothes washer

# **CONSTRUCTION**

Encouraged by the support of manufacturers, technical guidance from BSC and favorable media attention, the builder very boldly pursued high performance objectives and, in doing so, showed flexibility and attention to detail that helped the project succeed. Along with the successes, there were some aspects of the high performance design that posed challenges.

Despite the push toward advanced framing with 24" o.c. spacing, the building includes a significant amount of non-structural lumber such as headers in non-bearing walls, numerous extra studs, solid partition blocking and corners framed with more than 2 studs.









The use of thick insulating sheathing posed significant challenges in two principle areas: cladding attachment and water management.

The need for furring strips to attach cladding over the thick insulation and to back ventilate the cladding entailed extra steps for the framer. The long screws needed to attach the furring



strips over the insulation represented a significant cost.

Construction personnel struggled to reconcile standard flashing practice with the sequence imposed by the addition of exterior insulation. BSC observed several water management errors during construction and either demonstrated proper detailing or prepared detail drawings to guide remediation.



### **TESTING**

BSC conducted building airtightness testing (blower door testing) prior to drywall installation and again at project completion. BSC also conducted duct system air flow and leakage testing at project completion.

The pre-drywall blower door testing offered the opportunity to assess the infiltration control performance at a time when the builder would be able to HVAC contractor. The system leakage address deficiencies relatively easily. of the nominal two-ton system was 244 There were few deficiencies in this cfm at 25 Pa pressurization. Inspection debut Building America project: the of the cabinet of the high performance pre-drywall testing measured building air-handler and furnace found inspection airtightness of 1.65 ACH50. At project ports without covers and wiring sleeves completion the airtightness measure without gaskets. had improved to 1.48 ACH50.



As would be expected with the The total air distribution system leakage distribution system entirely within a very was higher than expected given the airtight enclosure, system testing found obvious attention to duct sealing by the no measureable leakage to the outside.

### MOVING FORWARD

Ark Ventures intends to build out the Greenbrier subdivision offering three levels of energy performance. ENERGY STAR would be the base level of performance, Builders Challenge the middle level, and Building America the top tier performance option.

For ongoing and future projects, BSC will continue to work with Ark Ventures to identify cost effective means of attaching thick exterior insulation and furring strips in order to realize performance advantages in terms of moisture control, energy performance and cladding durability. BSC will also identify appropriate high performance mechanical system strategies as available technology and pricing continues to evolve rapidly.

### **PROJECT HIGHLIGHT: AIRTIGHTNESS**

An undeniable success for the project is the enclosure airtightness achieved. The builder was on site during framing operations to apply sealant beneath exterior wall plates. The builder was also vigilant about use of expanding foam sealant around window and door openings and at penetrations through the building enclosure.

Spray foam insulation was used to maintain air flow control at typically challenging areas including: the separation between living space and the garage, behind the tub/shower enclosure, at the rim/band joist, and at the wall-to-roof transition. The level of airtighness achieved is a major factor in the homes energy performance.



This case study has been prepared by Building Science Corporation for the Department of Energy's Building America Program, a private/public partnership that develops energy solutions for new and existing homes. The views and opinions of authors expressed herein do not necessarily state or reflect those of the United States government or any agency thereof.



For more information about Building America go to www.buildingamerica.gov



**Building Science Corporation 30 Forest Street** Somerville, MA 02143 www.buildinascience.com

For more information about this or other case studies by Building Science Corporation and the Building America Program go to: www. buildingscienceconsulting.com/services/ building-america.aspx.



Energy Efficiency & **Renewable Energy**